Annex I

Detection of infringement cases

Table 1.1. Means of detection of infringements

(Situation on 31 December 2002)

Year	Complaints ¹	Cases	detected by the	Commission	Failure to notify ²	Total
	[Total	Parliamentary questions	Petitions		
1996	819	257	22	4	1079	2155
1997	957	261	13	4	760	1978
1998	1128	396	18	7	610	2134
1999	1305	288	16	10	677	2270
2000	1225	313	15	5	896	2434
2001	1300	272	5	1	607	2179
2002	1431	318	30	20	607	2356

(1) In 2001 complaints accounted for 60.74% of all infringements detected, as against 59.66% in 2001.

(2) Failure to notify: this category includes failure to notify national measures implementing directives and failure to notify technical standards under Directive 98/34/EC

Opened in			tion on 2.2002	Complaints	Detected by the Commission	Failure to notify
2002	2356	1604	45,30%	1028	248	328
2002	2179	747	21,10%	516	136	95
2000	2434	454	12,82%	291	121	42
1999	2270	263	7,43%	173	77	13
1998	2134	168	4,74%	85	74	9
1997	1977	84	2,37%	54	23	7
1996	2151	53	1,50%	27	25	1
1995	1853	52	1,47%	25	26	1
1994	2396	39	1,10%	12	25	2
1993	2336	12	0,34%	3	8	1
1992	2509	7	0,20%	4	3	0
1991	2184	15	0,42%	2	13	0
1990	2343	16	0,45%	4	12	0
1978/1989	8049	27	0,76%	1	19	7
Total	37171	3541	100,00%	2225	810	506

Table 1.2. Cases in motion on 31 December 2002 by year of commencement

¹ Cases in motion are cases opened in response to a complaint, cases detected by the Commission or failure to notify, whether or not infringement proceedings have been commenced.

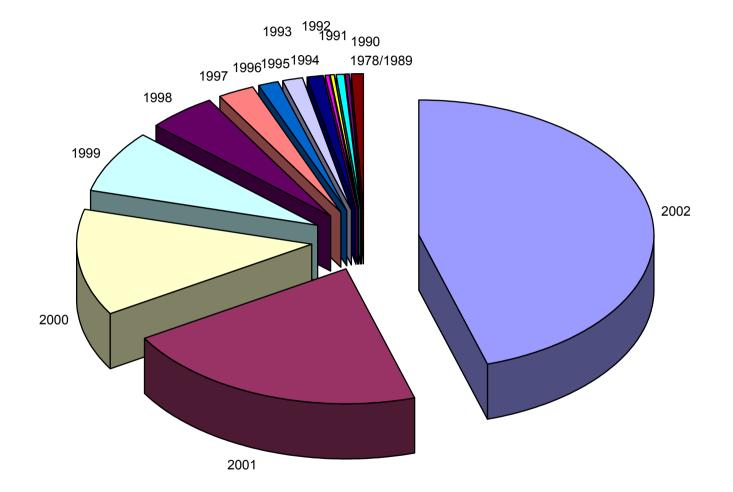


Table 1.2 Cases in motion on 31 December 2002, by year of commencement (chart)

1.3. Cases opened in 2002 - breakdown by Member State

1.3.1. Cases detected by the Commission in 2002, by Member State

	opened		In motion 31.12.2002	
Total:	318		248	
В	25	7,86%	20	8,06%
DK	12	3,77%	8	3,23%
D	21	6,60%	16	6,45%
EL	26	8,18%	21	8,47%
E	49	15,41%	41	16,53%
F	24	7,55%	19	7,66%
IRL	20	6,29%	15	6,05%
I	40	12,58%	33	13,31%
L	15	4,72%	11	4,44%
NL	18	5,66%	15	6,05%
A	10	3,14%	8	3,23%
Р	20	6,29%	14	5,65%
FIN	7	2,20%	6	2,42%
S	9	2,83%	6	2,42%
UK	22	6,92%	15	6,05%

1.3. Cases opened in 2002 - breakdown by Member State

1.3.2. Complaints received in 2002, by Member State

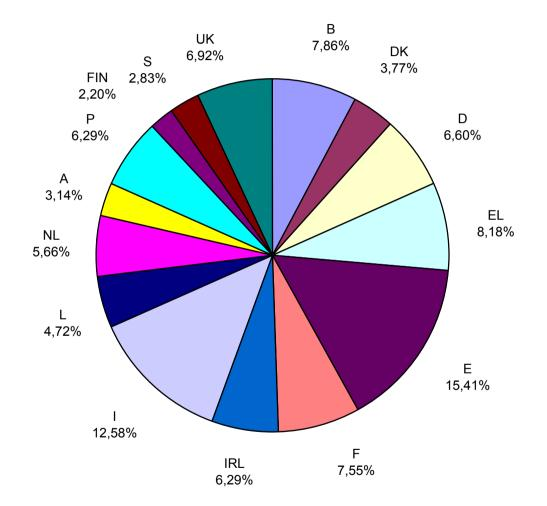
	received		In motion on 31/12/2002	
Total:	1431		1028	
В	41	2,87%	24	2,33%
DK	14	0,98%	11	1,07%
D	289	20,20%	161	15,66%
EL	99	6,92%	80	7,78%
E	248	17,33%	185	18,00%
F	140	9,78%	107	10,41%
IRL	94	6,57%	75	7,30%
I	187	13,07%	139	13,52%
L	8	0,56%	8	0,78%
NL	40	2,80%	34	3,31%
А	58	4,05%	40	3,89%
Р	49	3,42%	44	4,28%
FIN	34	2,38%	24	2,33%
S	38	2,66%	29	2,82%
UK	92	6,43%	67	6,52%

1.3. Cases opened in 2002 - breakdown by Member State

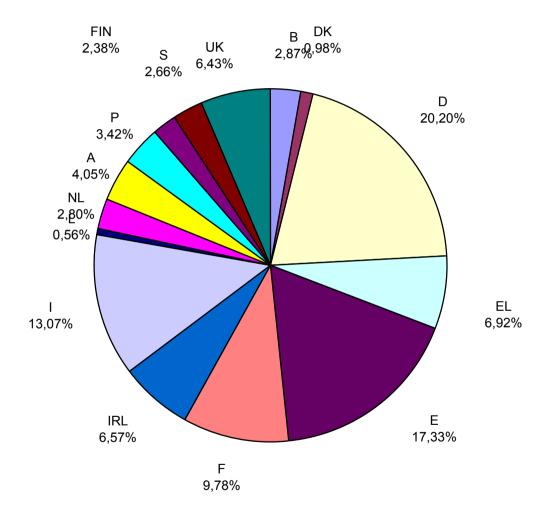
1.3.3. Cases opened in 2002 for failure to notify, by Member State

(failure to notify national measures implementing directives or technical standards under Directive 98/34/EC)

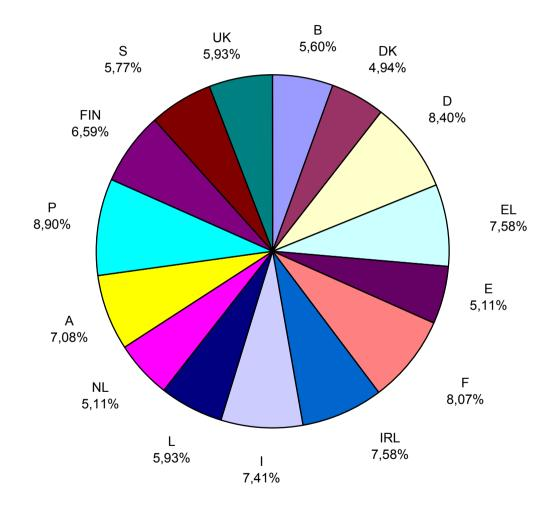
	opened			tion on 2/2002
Total:	607		328	
В	34	5,60%	23	7,01%
DK	30	4,94%	6	1,83%
D	51	8,40%	29	8,84%
EL	46	7,58%	30	9,15%
E	31	5,11%	12	3,66%
F	49	8,07%	34	10,37%
IRL	46	7,58%	26	7,93%
I	45	7,41%	31	9,45%
L	36	5,93%	21	6,40%
NL	31	5,11%	14	4,27%
A	43	7,08%	27	8,23%
Р	54	8,90%	37	11,28%
FIN	40	6,59%	15	4,57%
S	35	5,77%	10	3,05%
UK	36	5,93%	13	3,96%



1.3.1 Cases detected by the Commission in 2002, by Member State (chart)



1.3.2. Complaints received in 2002, by Member State (chart)



1.3.3. Cases opened in 2002 for failure to notify, by Member State (chart)

1.4. Breakdown by sector of cases opened in 2002

1.4.1. Cases opened by Commission own initiative in 2002, by sector

	open		in mo at 31/1	
Total:	318		248	
Environment	142	44,65%	92	37,10%
Internal market	58	18,24%	50	20,16%
Health, consumer protection	2	0,63%	2	0,81%
Enterprise	6	1,89%	6	2,42%
Taxation, Customs union	21	6,60%	21	8,47%
Energy and Transport	13	4,09%	13	5,24%
Employment, Social affairs	11	3,46%	10	4,03%
Agriculture	3	0,94%	3	1,21%
Justice, Home affairs	3	0,94%	3	1,21%
Competition	1	0,31%	1	0,40%
Information society	22	6,92%	16	6,45%
Fisheries	20	6,29%	15	6,05%
Legal service	2	0,63%	2	0,81%
Economic and financial affairs	2	0,63%	2	0,81%
Education and culture	2	0,63%	2	0,81%
Budget	8	2,52%	8	3,23%
Eurostat	2	0,63%	2	0,81%

1.4. Breakdown by sector of cases opened in 2002

1.4.2. Complaints received in 2002, by sector

	received		in mo at 31/1;	
Total:	1431		1028	
Environment	549	38,36%	435	42,32%
Internal market	354	24,74%	241	23,44%
Health, consumer protection	123	8,60%	60	5,84%
Enterprise	22	1,54%	17	1,65%
Taxation, Customs union	122	8,53%	77	7,49%
Energy and Transport	28	1,96%	19	1,85%
Employment, Social affairs	89	6,22%	73	7,10%
Agriculture	46	3,21%	34	3,31%
Justice, Home affairs	21	1,47%	13	1,26%
Competition	21	1,47%	17	1,65%
Information society	11	0,77%	10	0,97%
Fisheries	4	0,28%	1	0,10%
Legal service	3	0,21%	3	0,29%
Economic and financial affairs	11	0,77%	5	0,49%
Education and culture	7	0,49%	7	0,68%
Enlargement	4	0,28%	4	0,39%
Administration	1	0,07%	1	0,10%
Regional policies	13	0,91%	9	0,88%
OLAF	1	0,07%	1	0,10%
Secretariat-General	1	0,07%	1	0,10%

1.4. Breakdown by sector of cases opened in 2002

1.4.3. Cases opened in 2002 for failure to notify, by sector

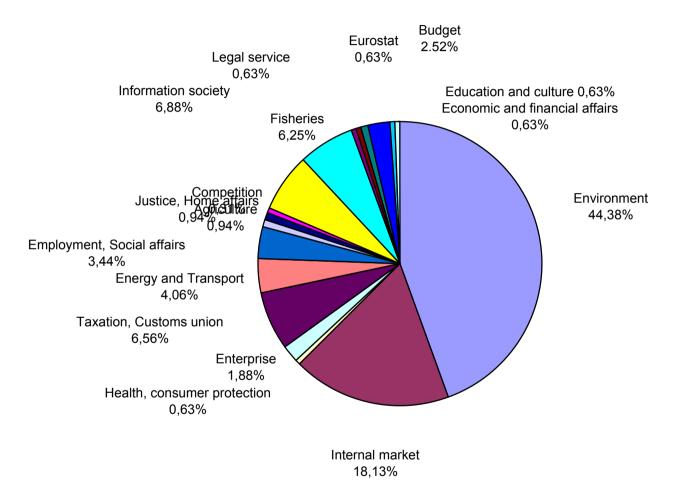
(failure to notify national measures to implement directives or technical standards under Directive 98/34/EC)

			in mot	ion
	open		at 31/12	/2002
Total:	607		328	
Environment	57	9,39%	41	12,50%
Internal market	51	8,40%	34	10,37%
Health, consumer protection	207	34,10%	99	30,18%
Enterprise	172	28,34%	101	30,79%
Taxation, Customs union	27	4,45%	6	1,83%
Energy and Transport	59	9,72%	31	9,45%
Employment, Social affairs	28	4,61%	14	4,27%
Eurostat	6	0,99%	2	0,61%
Justice, Home affairs	-	- %	-	- %
Agriculture	-	- %	-	- %

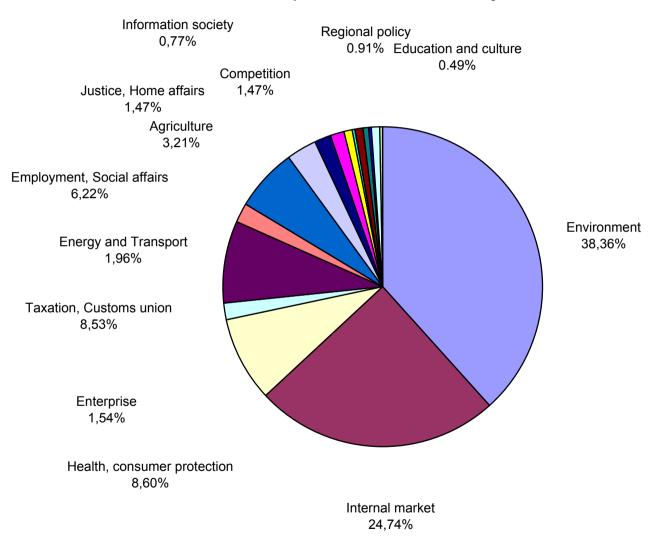
Number of directives Number of directives (dea

eadline	for	transposal	in	2002)	
		404			

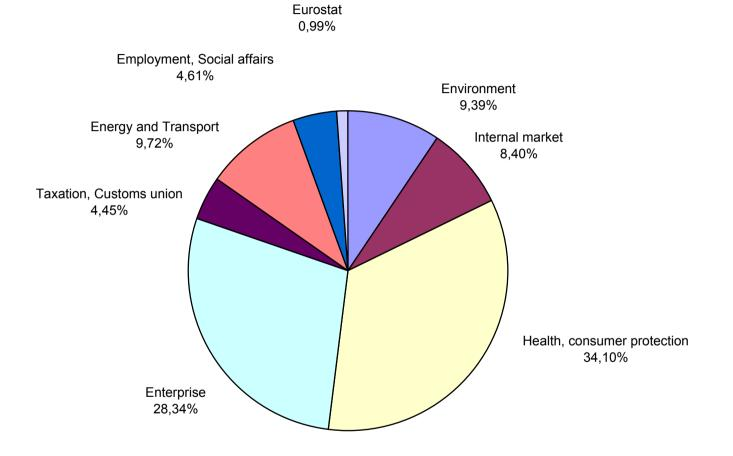
	101	
Environment	9	8,91%
Internal market	10	9,90%
Health, consumer protection	47	46,53%
Enterprise	16	15,84%
Taxation, Customs union	4	3,96%
Energy and Transport	11	10,89%
Employment, Social affairs	1	0,99%
Eurostat	1	0,99%
Justice, Home affairs	1	0,99%
Agriculture	1	0,99%



1.4.1. Cases opened by Commission on own initiative in 2002, by sector



1.4.2. Complaints received in 2002, by sector



1.4.3. Cases opened in 2002 for failure to notify, by sector