

Brussels, 2.6.2021 COM(2021) 273 final

**ANNEX** 

### **ANNEX**

to

## REPORT FROM THE COMMISSION TO THE COUNCIL

Seventeenth report on the implementation of Council Regulation (EC) No 866/2004 of 29 April 2004 and the situation resulting from its application covering the period 1 January until 31 December 2020

EN EN

TABLE I:

Overview table summarising the monthly reports for year 2020 of the Turkish Cypriot Chamber of Commerce according to Article 8 of Commission Regulation (EC) No 1480/2004 in EUR

Animal/vegetable fats and oils and their cleavage products; prepared edible fats; animal or vegetable waxes 28,120 27,750 0 0 0 0 45,140 17,760 19,980 17,760 38,480 0 8,880 203,870.00 Building / construction materials (articles of stone, plaster, cement, asbestos, mica or similar materials; ceramic products; glass and glassware) 71,878.39 55,492.49 16,603.76 0 54,561.88 37,732.77 82,415.77 56,652,96 83,635.92 45,462.6 75,105.91 33,935.01 613,477.46 Base metals and	Traded products	January	February	March	April	May	June	July	August	September	October	November	December	Total
their cleavage products; prepared edible fats; animal or vegetable waxes 28,120 27,750 0 0 0 45,140 17,760 19,980 17,760 38,480 0 8,880 203,870.00 Building / construction materials (articles of stone, plaster, cement, asbestos, mica or similar materials; ceramic products; glass and glassware) 71,878.39 55,492.49 16,603.76 0 54,561.88 37,732.77 82,415.77 56,652,96 83,635.92 45,462.6 75,105.91 33,935.01 613,477.46														
products; prepared edible fats; animal or vegetable waxes 28,120 27,750 0 0 0 45,140 17,760 19,980 17,760 38,480 0 8,880 203,870.00 Building / construction materials (articles of stone, plaster, cement, asbestos, mica or similar materials; ceramic products; glass and glassware) 71,878.39 55,492.49 16,603.76 0 54,561.88 37,732.77 82,415.77 56,652,96 83,635.92 45,462.6 75,105.91 33,935.01 613,477.46 Base metals and														
edible fats; animal or vegetable waxes 28,120 27,750 0 0 0 45,140 17,760 19,980 17,760 38,480 0 8,880 203,870.00  Building / construction materials (articles of stone, plaster, cement, asbestos, mica or similar materials; ceramic products; glass and glassware) 71,878.39 55,492.49 16,603.76 0 54,561.88 37,732.77 82,415.77 56,652,96 83,635.92 45,462.6 75,105.91 33,935.01 613,477.46  Base metals and														
or vegetable waxes 28,120 27,750 0 0 0 0 45,140 17,760 19,980 17,760 38,480 0 8,880 203,870.00  Building / construction materials (articles of stone, plaster, cement, asbestos, mica or similar materials; ceramic products; glass and glassware) 71,878.39 55,492.49 16,603.76 0 54,561.88 37,732.77 82,415.77 56,652,96 83,635.92 45,462.6 75,105.91 33,935.01 613,477.46  Base metals and														
waxes         28,120         27,750         0         0         0         45,140         17,760         19,980         17,760         38,480         0         8,880         203,870.00           Building / construction materials (articles of stone, plaster, cement, asbestos, mica or similar materials; ceramic products; glass and glassware)         71,878.39         55,492.49         16,603.76         0         54,561.88         37,732.77         82,415.77         56,652,96         83,635.92         45,462.6         75,105.91         33,935.01         613,477.46														
Building / construction materials (articles of stone, plaster, cement, asbestos, mica or similar materials; ceramic products; glass and glassware) 71,878.39 55,492.49 16,603.76 0 54,561.88 37,732.77 82,415.77 56,652,96 83,635.92 45,462.6 75,105.91 33,935.01 613,477.46  Base metals and	or vegetable													
construction materials (articles of stone, plaster, cement, asbestos, mica or similar materials; ceramic products; glass and glassware)  71,878.39		28,120	27,750	0	0	0	45,140	17,760	19,980	17,760	38,480	0	8,880	203,870.00
materials (articles of stone, plaster, cement, asbestos, mica or similar materials; ceramic products; glass and glassware)  T1,878.39  T1,878.39														
of stone, plaster, cement, asbestos, mica or similar materials; ceramic products; glass and glassware) 71,878.39 55,492.49 16,603.76 0 54,561.88 37,732.77 82,415.77 56,652,96 83,635.92 45,462.6 75,105.91 33,935.01 613,477.46														
cement, asbestos, mica or similar materials; ceramic products; glass and glassware) 71,878.39 55,492.49 16,603.76 0 54,561.88 37,732.77 82,415.77 56,652,96 83,635.92 45,462.6 75,105.91 33,935.01 613,477.46														
mica or similar materials; ceramic products; glass and glassware) 71,878.39 55,492.49 16,603.76 0 54,561.88 37,732.77 82,415.77 56,652,96 83,635.92 45,462.6 75,105.91 33,935.01 613,477.46														
materials; ceramic products; glass and glassware) 71,878.39 55,492.49 16,603.76 0 54,561.88 37,732.77 82,415.77 56,652,96 83,635.92 45,462.6 75,105.91 33,935.01 613,477.46  Base metals and														
products; glass and glassware) 71,878.39 55,492.49 16,603.76 0 54,561.88 37,732.77 82,415.77 56,652,96 83,635.92 45,462.6 75,105.91 33,935.01 613,477.46  Base metals and														
glassware) 71,878.39 55,492.49 16,603.76 0 54,561.88 37,732.77 82,415.77 56,652,96 83,635.92 45,462.6 75,105.91 33,935.01 <b>613,477.46</b> Base metals and														
Base metals and		<b>71</b> 0 <b>7</b> 0 <b>2</b> 0	~~ 40 <b>2</b> 40	4 5 500 77 5		<b>7.1.7.51.00</b>	25 522 55	00 44 5 55	<b>.</b>	00 507 00	17.150.5	77.107.01	22.027.04	(12.4== 16
		71,878.39	55,492.49	16,603.76	0	54,561.88	37,732.77	82,415.77	56,652,96	83,635.92	45,462.6	75,105.91	33,935.01	613,477.46
articles of base   1.54 (		1 154 6	26 007 47	0.550	0		1 201	6.706	7.000	2 200	10.722.05	1 500 71	1.061.00	55 202 51
metal 1,154.6 26,007.47 8,550 0 0 1,391 6,726 7,800 2,290 18,722.05 1,590.71 1,061.88 <b>75,293.71</b>		1,154.6	26,007.47	8,550	0	U	1,391	6,726	7,800	2,290	18,722.05	1,590.71	1,061.88	75,293.71
Footwear, gaiters														
and the like; parts   1 200   1 200   0   0   0   0   0   0   0   0   0		1 200	1 200	0	0		0.000	2 270	1 225	2.065	2.710	1.005	0	22.655
of such articles 1,200 1,200 0 0 0 8,880 3,370 1,335 2,965 2,710 1,995 0 <b>23,655</b>		1,200	1,200	U	0	0	8,880	3,370	1,335	2,965	2,/10	1,995	U	23,055
Electrical														
machinery and														
equipment and														
parts thereof; machinery and														
machinery and mechanical														
appliances 0 0 0 0 0 0 0 13,180 0 0 3,520 500 0 17,200		0	0	0			0	13 190			3 520	500	0	17 200
Appliances 0 0 0 0 0 0 0 0 0 0 0 0 0 0 0 0 0 0 0		U	U	U	U	U	U	13,100	U	U	3,320	300	U	17,200
manufactured														
articles including														
		128 090 06	109 792 24	60 807 25	0	31 680	131 844 14	175 044 51	96 092 31	116 312 82	123 782 5	154 977 32	179 564 5	1,307,987.65

				1		1					1		
Fresh Fish	76,337	88,894.5	41,225.5	0	0	26,866.5	92,033	82,482.55	79,804.2	76,077.5	42,676.5	27,169	633,566.25
Plastic products	113,626.14	150,385.97	117,678.98	5,877.94	157,602.09	120,527.47	150,380.05	176,114.39	182,964.06	117,946.14	116,995.8	101,157.82	1,511,256.85
Residues and waste from food industries	386.00	_	_	470.00	470.00	_	1,800.00	_	_	_	_	709.00	3,835.00
Chemical products	6,772.9	10,658.24	9,283.8	0	1,702	0	6,477.8	9,714.46	15,861.42	15,366.9	12,720.94	16,851.66	105,410.12
Paper products	1,514.4	2,750.52	0	0	0	0	0	0	1,283.04	0	2,368.8	0	7,916.76
Textile articles	7,242	11,795	940	0	4,980	0	0	1,800	0	0	0	485	27,242
Vegetable products	11,120	202,030	133,020	0	0	0	41,200	12,150	16,400	8,300	13,000	6,000	443,220
Wood and articles of wood	2,456	0	0	0	0	0	0	243	480	810	0	250	4,239
Total	449,511.49	686,756.43	388,109.29	5,877.94	250,525.97	372,381.88	588,587.13	464,364.67	519,756.46	451,177,69	421,930.98	375,354.87	4,974,334.80

**Source:** Turkish Cypriot Chamber of Commerce

TABLE II:

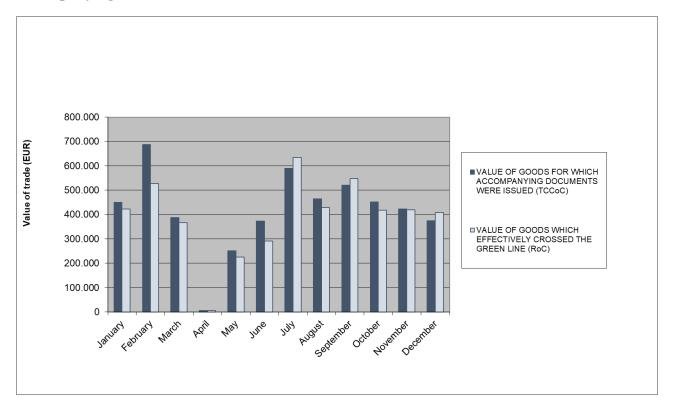
Value of goods crossing the Green Line reported by the authorities of the Republic of Cyprus for 2020 in EUR

	Total
January	422,666
February	526,394
March	365,782
April	5,878
May	225,049
June	291,334
July	633,717
August	428,779
September	548,201
October	417,579
November	419,956
December	408,560
TOTAL	4,693,898

Source: table based on data received from Cyprus Customs and Excise Department

## **TABLE III:**

Value of goods which crossed the Green Line and value of goods for which accompanying documents were issued in 2020

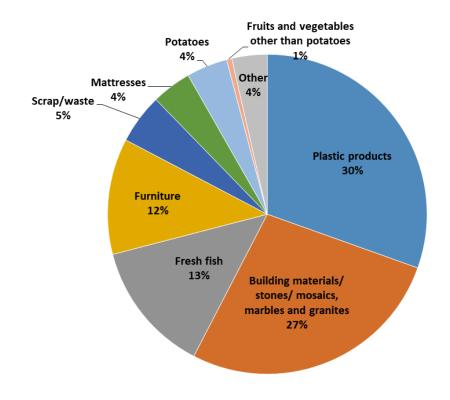


#### **Source**

- For the value of goods for which accompanying documents were issued: Turkish Cypriot Chamber of Commerce
- For the value of goods which crossed the Green Line: Cyprus Customs and Excise Department

TABLE IV:

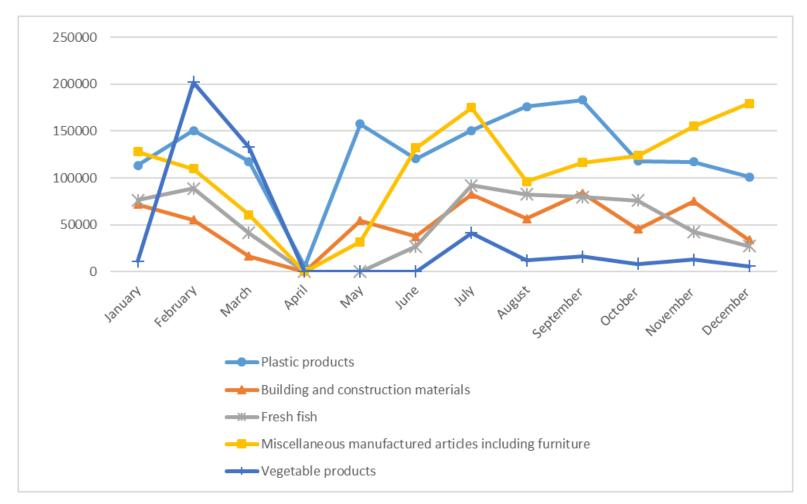
Most traded products in 2020 in EUR



Plastic products	1,429,604.66	30%
Building and construction materials/stones/mosaics,		
marbles and granites	1,274,485.85	27%
Fresh fish	626,381.25	13%
Furniture	550,948.47	12%
Scrap/waste	236,529.00	5%
Mattresses	188,830.80	4%
Potatoes	194,570.20	4%
Fruits and vegetables other than potatoes	24,885.70	1%
Other	167,661.70	4%
Total	4,693,898	100%

Source: table based on data received from Cyprus Customs and Excise Department

<u>TABLE V:</u>
Development of accompanying documents issued for the most traded goods in 2020 (highest value)



Source: Graph based on data on issued accompanying documents received from the Turkish Cypriot Chamber of Commerce

# TABLE VI

Movement of Greek Cypriot and Turkish Cypriot persons and vehicles across the crossing points as per Council Regulation no.866/04 (01/01/2020-31/12/2020)

	MOVEM	ENTS OF PER	RSONS	MOVEMENTS OF VEHICLES				
MONTH	GREEK CYPRIOTS	TURKISH CYPRIOTS	TOTAL	VEHICLES GCs	VEHICLES TCs	TOTAL		
01 / 2020	157835	104741	262576	85816	42125	127942		
02 / 2020	135548	107300	242848	74615	41539	116154		
03 / 2020	34924	25909	60833	20418	12287	32705		
04 / 2020	13	10	23	5	2	7		
05 / 2020	18	13	31	6	1	7		
06 / 2020	1044	5308	6352	769	3345	4114		
07 / 2020	9878	22000	31878	6371	13448	19819		
08 / 2020	13873	17411	31284	9230	10496	19726		
09 / 2020	14408	31191	45599	9356	15928	25284		
10 / 2020	15524	29962	45486	10002	16388	26390		
11 / 2020	9667	25531	35198	6118	13763	19881		
12 / 2020	4985	12994	17979	3029	7447	10476		
TOTAL	397717	382370	780087	225735	176769	402504		

Source: CYPOL

# **TABLE VII**

Number of irregular migrants apprehended after crossing the Green Line <sup>1</sup> (01/01/2020 – 31/12/2020)
1323
611
438
433
407
357
230
181
123
106
90
79
77
66
61
37
36
34
22
20

<sup>&</sup>lt;sup>1</sup> These figures include both the 4857 irregular migrants apprehended in the government-controlled areas and the 66 irregular migrants apprehended in the SBA.

<sup>&</sup>lt;sup>2</sup> This designation shall not be construed as recognition of a State of Palestine and is without prejudice to the individual positions of the Member States on this issue.

Côte d'Ivoire         19           China (including Hong Kong)         15           Nepal         15           Sri Lanka         11           Gambia, The         10           Vietnam         9           Yemen         8           Ghana         7           Ukraine         7           Togo         6           Afghanistan         6           Guyana         6           Comoros         5           Belarus         5           Saudi Arabia         4           Oman         4           Armenia         4           Ethiopia         3           Turkmenistan         3           Burundi         3           Senegal         3           Liberia         3           Rwanda         3           Mali         2           Esrbia         2           Israel         2	Georgia	20
Nepal         15           Sri Lanka         11           Gambia, The         10           Vietnam         9           Yemen         8           Ghana         7           Ukraine         7           Togo         6           Afghanistan         6           Guyana         6           Comoros         5           Belarus         5           Saudi Arabia         4           Oman         4           Armenia         4           Ethiopia         3           Turkmenistan         3           Burundi         3           Senegal         3           Liberia         3           Rwanda         3           Mali         2           Serbia         2	Côte d'Ivoire	19
Sri Lanka         11           Gambia, The         10           Vietnam         9           Yemen         8           Ghana         7           Ukraine         7           Togo         6           Afghanistan         6           Guyana         6           Comoros         5           Belarus         5           Saudi Arabia         4           Oman         4           Armenia         4           Ethiopia         3           Turkmenistan         3           Burundi         3           Senegal         3           Liberia         3           Rwanda         3           Mali         2           Serbia         2	China (including Hong Kong)	15
Gambia, The         10           Vietnam         9           Yemen         8           Ghana         7           Ukraine         7           Togo         6           Afghanistan         6           Guyana         6           Comoros         5           Belarus         5           Saudi Arabia         4           Oman         4           Armenia         4           Ethiopia         3           Turkmenistan         3           Burundi         3           Senegal         3           Liberia         3           Rwanda         3           Mali         2           Serbia         2	Nepal	15
Victnam         9           Yemen         8           Ghana         7           Ukraine         7           Togo         6           Afghanistan         6           Guyana         6           Comoros         5           Belarus         5           Saudi Arabia         4           Oman         4           Armenia         4           Ethiopia         3           Turkmenistan         3           Burundi         3           Senegal         3           Liberia         3           Rwanda         3           Mali         2           Serbia         2	Sri Lanka	11
Yemen         8           Ghana         7           Ukraine         7           Togo         6           Afghanistan         6           Guyana         6           Comoros         5           Belarus         5           Saudi Arabia         4           Oman         4           Armenia         4           Ethiopia         3           Turkmenistan         3           Burundi         3           Senegal         3           Liberia         3           Rwanda         3           Mali         2           Serbia         2	Gambia, The	10
Ghana         7           Ukraine         7           Togo         6           Afghanistan         6           Guyana         6           Comoros         5           Belarus         5           Saudi Arabia         4           Oman         4           Armenia         4           Ethiopia         3           Turkmenistan         3           Burundi         3           Senegal         3           Liberia         3           Rwanda         3           Mali         2           Serbia         2	Vietnam	9
Ukraine         7           Togo         6           Afghanistan         6           Guyana         6           Comoros         5           Belarus         5           Saudi Arabia         4           Oman         4           Armenia         4           Ethiopia         3           Turkmenistan         3           Burundi         3           Senegal         3           Liberia         3           Rwanda         3           Mali         2           Serbia         2	Yemen	8
Togo         6           Afghanistan         6           Guyana         6           Comoros         5           Belarus         5           Saudi Arabia         4           Oman         4           Armenia         4           Ethiopia         3           Turkmenistan         3           Burundi         3           Senegal         3           Liberia         3           Rwanda         3           Mali         2           Serbia         2	Ghana	7
Afghanistan       6         Guyana       6         Comoros       5         Belarus       5         Saudi Arabia       4         Oman       4         Armenia       4         Ethiopia       3         Turkmenistan       3         Burundi       3         Senegal       3         Liberia       3         Rwanda       3         Mali       2         Serbia       2	Ukraine	7
Guyana       6         Comoros       5         Belarus       5         Saudi Arabia       4         Oman       4         Armenia       4         Ethiopia       3         Turkmenistan       3         Burundi       3         Senegal       3         Liberia       3         Rwanda       3         Mali       2         Serbia       2	Togo	6
Comoros         5           Belarus         5           Saudi Arabia         4           Oman         4           Armenia         4           Ethiopia         3           Turkmenistan         3           Burundi         3           Senegal         3           Liberia         3           Rwanda         3           Mali         2           Serbia         2	Afghanistan	6
Belarus         5           Saudi Arabia         4           Oman         4           Armenia         4           Ethiopia         3           Turkmenistan         3           Burundi         3           Senegal         3           Liberia         3           Rwanda         3           Mali         2           Serbia         2	Guyana	6
Saudi Arabia       4         Oman       4         Armenia       4         Ethiopia       3         Turkmenistan       3         Burundi       3         Senegal       3         Liberia       3         Rwanda       3         Mali       2         Serbia       2	Comoros	5
Oman       4         Armenia       4         Ethiopia       3         Turkmenistan       3         Burundi       3         Senegal       3         Liberia       3         Rwanda       3         Mali       2         Serbia       2	Belarus	5
Armenia 4 Ethiopia 3 Turkmenistan 3 Burundi 3 Senegal 3 Liberia 3 Rwanda 3 Mali 2 Serbia 2	Saudi Arabia	4
Ethiopia 3  Turkmenistan 3  Burundi 3  Senegal 3  Liberia 3  Rwanda 3  Mali 2  Serbia 2	Oman	4
Turkmenistan 3  Burundi 3  Senegal 3  Liberia 3  Rwanda 3  Mali 2  Serbia 2	Armenia	4
Burundi 3 Senegal 3 Liberia 3 Rwanda 3 Mali 2 Serbia 2	Ethiopia	3
Senegal 3 Liberia 3 Rwanda 3 Mali 2 Serbia 2	Turkmenistan	3
Liberia 3  Rwanda 3  Mali 2  Serbia 2	Burundi	3
Rwanda 3  Mali 2  Serbia 2	Senegal	3
Mali 2 Serbia 2	Liberia	3
Serbia 2	Rwanda	3
	Mali	2
Israel 2	Serbia	2
	Israel	2

Haiti	1
Morocco	1
Uzbekistan	1
Algeria	1
South Africa	1
Libya	1
Brazil	1
TOTAL	4923

Source: CYPOL