

Brussels, 7.6.2022 COM(2022) 258 final

**ANNEX** 

### **ANNEX**

to

### REPORT FROM THE COMMISSION TO THE COUNCIL

Eighteenth report on the implementation of Council Regulation (EC) No 866/2004 of 29 April 2004 and the situation resulting from its application covering the period 1 January until 31 December 2021

EN EN

TABLE I:

Overview table summarising the monthly reports for year 2021 of the Turkish Cypriot Chamber of Commerce according to Article 8 of Commission Regulation (EC) No 1480/2004 in EUR

| Traded products  | January   | February  | March     | April     | May       | June      | July      | August     | September | October    | November   | December   | Total      |
|--|-----------|-----------|-----------|-----------|-----------|-----------|-----------|------------|-----------|------------|------------|------------|------------|
| ANIMAL OR VEGETABLE FATS AND OILS AND THEIR CLEAVAGE PRODUCTS; PREPARED EDIBLE FATS; ANIMAL OR VEGETABLE WAXES                         | 0.00      | 0.00      | 0.00      | 4,000.00  | 19,200.00 | 20,000.00 | 28,000.00 | 11,000.00  | 50,200.00 | 38,500.00  | 56,300.00  | 18,000.00  | 245,200.00 |
| ARTICLES OF<br>STONE, PLASTER,<br>CEMENT,<br>ASBESTOS, MICA<br>OR SIMILAR<br>MATERIALS;<br>CERAMIC<br>PRODUCTS; GLASS<br>AND GLASSWARE | 37,131.41 | 11,559.62 | 32,106.95 | 62,366.80 | 30,229.42 | 39,193.71 | 84,148.25 | 49,082.75  | 67,258.05 | 69,003.19  | 79,028.48  | 117,201.64 | 678,310.27 |
| BASE METALS AND<br>ARTICLES OF BASE<br>METAL   | 7,571.92  | 3,835.44  | 10,067.66 | 8,537.10  | 23,769.92 | 42,275.75 | 37,013.93 | 131,700.09 | 74,547.52 | 149,374.43 | 165,508.42 | 54,927.15  | 709,129.33 |
| FOOTWEAR, HEADGEAR, UMBRELLAS, SUN UMBRELLAS, WALKING STICKS,  | 0.00      | 0.00      | 0.00      | 0.00      | 2,225.00  | 9,509.00  | 17,870.00 | 3,080.00   | 5,600.00  | 8,400.00   | 5,600.00   | 0.00       | 52,284.00  |

| SEAT-STICKS, WHIPS, RIDING- CROPS AND PARTS THEREOF; PREPARED FEATHERS AND ARTICLES MADE THEREWITH; ARTIFICIAL FLOWERS; ARTICLES OF HUMAN HAIR  |           |           |            |            |            |            |            |            |            |            |            |            |              |
|---|-----------|-----------|------------|------------|------------|------------|------------|------------|------------|------------|------------|------------|--------------|
| LIVE ANIMALS;<br>ANIMAL PRODUCTS  | 9,536.00  | 28,402.00 | 77,288.50  | 77,932.50  | 87,648.70  | 96,916.10  | 69,079.50  | 81,735.00  | 77,693.00  | 70,349.00  | 72,173.00  | 39,867.00  | 788,620.30   |
| MACHINERY AND MECHANICAL APPLIANCES; ELECTRICAL EQUIPMENT; PARTS THEREOF; SOUND RECORDERS AND REPRODUCERS, TELEVISION IMAGE AND SOUND RECORDERS AND REPRODUCERS, AND PARTS AND ACCESSORIES OF SUCH ARTICLES | 0.00      | 0.00      | 0.00       | 0.00       | 7,000.00   | 800.00     | 0.00       | 0.00       | 80.00      | 0.00       | 0.00       | 24.00      | 7,904.00     |
| MINERAL<br>PRODUCTS   | 0.00      | 0.00      | 0.00       | 0.00       | 0.00       | 540.00     | 0.00       | 0.00       | 0.00       | 0.00       | 0.00       | 0.00       | 540.00       |
| MISCELLANEOUS<br>MANUFACTURED<br>ARTICLES   | 92,268.99 | 85,797.36 | 214,176.72 | 163,832.20 | 119,782.77 | 207,441.31 | 159,146.76 | 176,588.00 | 181,623.81 | 265,132.76 | 278,729.49 | 461,714.25 | 2,406,234.42 |

| PLASTICS AND<br>ARTICLES<br>THEREOF; RUBBER<br>AND ARTICLES<br>THEREOF   | 102,983.12 | 75,950.58 | 86,468.87 | 91,164.30 | 92,521.45 | 130,571.08 | 119,755.48 | 146,933.57 | 140,796.65 | 162,614.46 | 135,613.56 | 180,052.82 | 1,465,425.94 |
|--|------------|-----------|-----------|-----------|-----------|------------|------------|------------|------------|------------|------------|------------|--------------|
| PREPARED FOODSTUFFS; BEVERAGES, SPIRITS AND VINEGAR; TOBACCO AND MANUFACTURED TOBACCO SUBSTITUTES  | 0.00       | 0.00      | 0.00      | 0.00      | 0.00      | 0.00       | 0.00       | 0.00       | 0.00       | 661.98     | 0.00       | 0.00       | 661.98       |
| PRODUCTS OF THE<br>CHEMICAL OR<br>ALLIED<br>INDUSTRIES   | 7,449.60   | 3,890.72  | 12,496.60 | 8,290.81  | 1,759.02  | 17,588.00  | 14,212.80  | 3,372.80   | 9,912.71   | 14,765.80  | 19,382.50  | 11,799.40  | 124,920.76   |
| PULP OF WOOD OR OF OTHER FIBROUS CELLULOSIC MATERIAL; RECOVERED (WASTE AND SCRAP) PAPER OR PAPERBOARD; PAPER AND PAPERBOARD AND ARTICLES THEREOF | 0.00       | 0.00      | 698.16    | 0.00      | 9,794.00  | 2,130.00   | 0.00       | 0.00       | 2,271.00   | 1,220.00   | 1,195.00   | 1,670.00   | 18,978.16    |
| TEXTILES AND TEXTILE ARTICLES  | 2,000.00   | 1,605.00  | 2,500.00  | 2,250.00  | 1,890.00  | 6,285.00   | 4,625.00   | 4,172.00   | 4,504.20   | 7,381.98   | 7,262.50   | 101,792.63 | 146,268.31   |

| VEGETABLE<br>PRODUCTS  | 18,000.00  | 14,775.00  | 0.00       | 8,750.00   | 8,500.00   | 9,000.00   | 0.00       | 10,040.00  | 42,840.00  | 16,500.00  | 5,120.00   | 40,060.00    | 173,585.00   |
|--|------------|------------|------------|------------|------------|------------|------------|------------|------------|------------|------------|--------------|--------------|
| WOOD AND ARTICLES OF WOOD; WOOD CHARCOAL; CORK AND ARTICLES OF CORK; MANUFACTURES OF STRAW, OF ESPARTO OR OF OTHER PLAITING MATERIALS; BASKETWARE AND WICKERWORK | 0.00       | 0.00       | 100.00     | 0.00       | 400.00     | 2,845.00   | 4,086.00   | 1,585.00   | 1,889.00   | 2,269.00   | 1,630.00   | 3,194.00     | 17,998.00    |
| Total  | 276,941.04 | 225,815.72 | 435,903.46 | 427,123.71 | 404,720.28 | 585,094.95 | 537,937.72 | 619,289.21 | 659,215.94 | 806,172.60 | 827,542.95 | 1,030,302.89 | 6,836,060.47 |

Source: Turkish Cypriot Chamber of Commerce (spread of values of accompanying documents issued in 2021)

TABLE II:

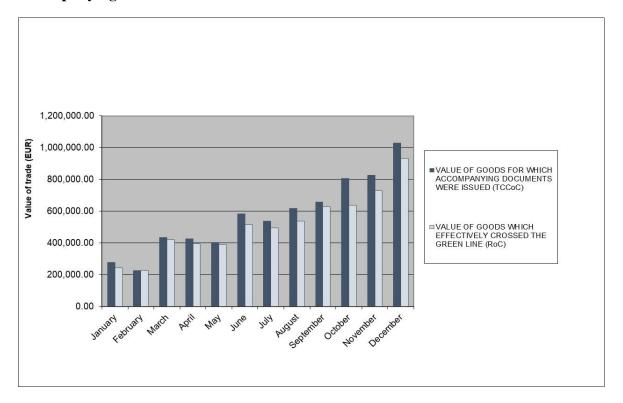
Value of goods crossing the Green Line reported by the authorities of the Republic of Cyprus for 2021 in EUR

|           | Total     |  |
|-----------|-----------|--|
| January   | 243,518   |  |
| February  | 226,753   |  |
| March     | 419,844   |  |
| April     | 394,609   |  |
| May       | 389,549   |  |
| June      | 514,639   |  |
| July      | 496,244   |  |
| August    | 537,037   |  |
| September | 629,595   |  |
| October   | 637,894   |  |
| November  | 729,175   |  |
| December  | 932,166   |  |
| TOTAL     | 6,151,022 |  |

**Source**: Table based on data received from Cyprus Customs and Excise Department

## **TABLE III:**

Value of goods which crossed the Green Line and value of goods for which accompanying documents were issued in 2021

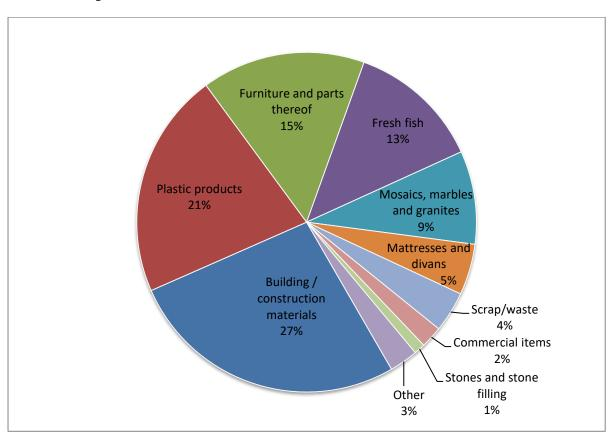


#### Source

- For the value of goods for which accompanying documents were issued: Turkish Cypriot Chamber of Commerce
- For the value of goods which crossed the Green Line: Cyprus Customs and Excise Department

TABLE IV:

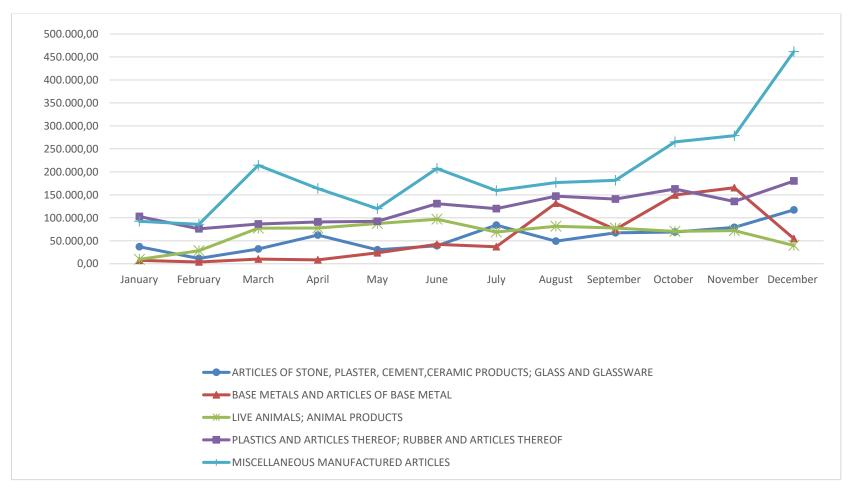
Most traded products in 2021 in EUR



| Building / construction materials | 1,644,739 | 27%  |
|-----------------------------------|-----------|------|
| Plastic products                  | 1,322,532 | 22%  |
| Furniture and parts thereof       | 958,500   | 16%  |
| Fresh fish                        | 782,195   | 13%  |
| Mosaics, marbles and granites     | 546,348   | 9%   |
| Mattresses and divans             | 298,445   | 5%   |
| Scrap/waste                       | 238,064   | 4%   |
| Commercial items                  | 128,090   | 2%   |
| Stones and stone filling          | 64,865    | 1%   |
| Other                             | 167,245   | 3%   |
| Total                             | 6,151,022 | 100% |

Source: Table based on data received from Cyprus Customs and Excise Department

<u>TABLE V:</u>
Development of accompanying documents issued for the most traded goods in 2021 (highest value)



Source: Graph based on data on issued accompanying documents received from the Turkish Cypriot Chamber of Commerce

TABLE VI

Movement of Greek Cypriot and Turkish Cypriot persons and vehicles across the crossing points as per Council Regulation no.866/04 (01/01-31/12/2021)

|           | MOVEME         | NTS OF PE                  | RSONS  | MOVEMENTS OF VEHICLES |                   |        |  |  |  |
|-----------|----------------|----------------------------|--------|-----------------------|-------------------|--------|--|--|--|
| MONTH     | Greek Cypriots | riots Turkish Cypriots TOT |        | Turkish<br>Cypriots   | Greek<br>Cypriots | TOTAL  |  |  |  |
| 01 / 2021 | 101            | 2527                       | 2628   | 71                    | 1414              | 1485   |  |  |  |
| 02 / 2021 | 386            | 7359                       | 7745   | 289                   | 4213              | 4502   |  |  |  |
| 03 / 2021 | 1887           | 21846                      | 23733  | 1342                  | 12404             | 13746  |  |  |  |
| 04 / 2021 | 1806           | 21185                      | 22991  | 1244                  | 11980             | 13224  |  |  |  |
| 05 / 2021 | 4300           | 20309                      | 24609  | 3047                  | 11375             | 14422  |  |  |  |
| 06 / 2021 | 73235          | 49274                      | 122509 | 44364                 | 21107             | 65471  |  |  |  |
| 07 / 2021 | 91662          | 49855                      | 141517 | 55773                 | 24457             | 80230  |  |  |  |
| 08 / 2021 | 101737         | 52296                      | 154033 | 58739                 | 23638             | 82377  |  |  |  |
| 09 / 2021 | 96039          | 70818                      | 166857 | 59916                 | 31016             | 90932  |  |  |  |
| 10 / 2021 | 116325         | 83493                      | 199818 | 72385                 | 33916             | 106301 |  |  |  |
| 11 / 2021 | 105090         | 75902                      | 180992 | 65070                 | 32359             | 97429  |  |  |  |
| 12 / 2021 | 103134         | 58427                      | 161561 | 61606                 | 26071             | 87677  |  |  |  |
| TOTAL     | 695702         | 513291                     | 208993 | 423846                | 233950            | 657796 |  |  |  |

Source: CYPOL

# **TABLE VII**

| Country                          | Number of irregular migrants apprehended after crossing the Green Line <sup>1</sup> (01/01/2021 – 31/12/2021) |
|----------------------------------|---|
| Syria                            | 2426  |
| Nigeria                          | 1447  |
| Democratic Republic of the Congo | 1202  |
| Pakistan                         | 838   |
| Cameroon                         | 765   |
| Congo                            | 667   |
| Somalia                          | 579   |
| Bangladesh                       | 495   |
| Sierra Leone                     | 433   |
| Guinea                           | 220   |
| Iran                             | 158   |
| Liberia                          | 149   |
| Afghanistan                      | 99  |
| Turkey                           | 104   |
| Côte d'Ivoire                    | 51  |
| Iraq                             | 40  |
| India                            | 37  |
| Palestine <sup>2</sup>           | 32  |
| Lebanon                          | 24  |
| Egypt                            | 22  |
| Nepal                            | 14  |
| Djibouti                         | 14  |
| Senegal                          | 14  |
| Angola                           | 14  |
| Georgia                          | 13  |
| Yemen                            | 10  |
| Sri Lanka                        | 9   |
| Ghana                            | 9   |
| Burundi                          | 9   |
| Gambia, The                      | 8   |
| Libya                            | 8   |
| Armenia                          | 7   |

\_

<sup>&</sup>lt;sup>1</sup> These figures include both the 9812 irregular migrants apprehended in the government-controlled areas and the 165 irregular migrants apprehended in the SBA.

<sup>&</sup>lt;sup>2</sup> This designation shall not be construed as recognition of a State of Palestine and is without prejudice to the individual positions of the Member States on this issue.

| Jordan                                     | 6    |
|--|------|
| Russia                                     | 6    |
| Vietnam                                    | 6    |
| Sudan                                      | 5    |
| Togo                                       | 4    |
| Ukraine                                    | 4    |
| South Africa                               | 3    |
| Comoros                                    | 3    |
| Uzbekistan                                 | 3    |
| Rwanda                                     | 3    |
| China (including Hong Kong)                | 2    |
| British overseas countries and territories | 1    |
| Ethiopia                                   | 1    |
| Dominica                                   | 1    |
| Central African Republic                   | 1    |
| Ecuador                                    | 1    |
| Philippines                                | 1    |
| Dominican Republic                         | 1    |
| Haiti                                      | 1    |
| Morocco                                    | 1    |
| Burkina Faso                               | 1    |
| Serbia                                     | 1    |
| Mali                                       | 1    |
| Albania                                    | 1    |
| Moldova                                    | 1    |
| Israel                                     | 1    |
| TOTAL                                      | 9977 |

TOTAL
Source: CYPOL