Annex 3 Financial Reports - DG CNECT - Financial Year 2015

Table 1 : Commitments
Table 2 : Payments
Table 3 : Commitments to be settled
Table 4 : Balance Sheet
Table 5 : Statement of Financial Performance
Table C. Averege Deymont Times
Table 6 : Average Payment Times
Table 7: Income
Table 8 : Recovery of undue Payments
Table 9 : Ageing Balance of Recovery Orders
Table 10 : Waivers of Recovery Orders
Table 11 : Negotiated Procedures (excluding Building Contracts)
Table 12 : Summary of Procedures (excluding Building Contracts)
Table 13 : Building Contracts

Table 14 : Contracts declared Secret

Additional comments

1. Remarks Table 1 and Table 2:
Should credits not expiring on 31/12/2015 (fund source C4 and R0) be excluded from the reports, the budget implementation percentages of DG CONNECT would be the following:
09.01 -> Execution without assigned revenue included is 99.99% for commitments 09.02 -> 99,86% for commitments and 98,52% for payments 09.03 -> 100% for commitments and 96,67% for payments 09.04 -> 100% for commitments and 99,97% for payments 16.03 -> 100% for both commitments and payments
2. Remarks Table 4 and Table 5:
Please note that the Cut-off methodology of DG CONNECT has been updated in 2015.

	TABLE	1: OUTTURN ON COMMITMENT APPROPRIA	ATIONS IN 201	5 (in Mio €)	
			Commitment appropriations authorised	Commitments made	%
			1	2	3=2/1
		Title 09 Communications networks, conten	t and technology	1	
09	09 01	Administrative expenditure of the 'Communications networks, content and technology' policy area	69,71343587	69,6572413	99,92 %
	09 02	Regulatory framework for the Digital Agenda	19,42870852	19,17597027	98,70 %
	09 03	Connecting Europe Facility (CEF) - Telecommunication networks	47,76635809	47,54550232	99,54 %
	09 04	Horizon 2020	1421,955195	1359,731698	95,62 %
Total	Title 09		1558,863697	1496,110412	95,97%
		Title 15 Education and cultu	re		
15	15 01	Administrative expenditure of the 'Education and culture' policy area	10,27163595	10,0514806	97,86 %
	15 04	Creative Europe	4,71139612	4,6592188	98,89 %
Total	Title 15		14,98303207	14,7106994	98,18%
		Title 16 Communication			
16	16 03	Communication actions	18,55073366	18,55	100,00 %
Total	Title 16		18,55073366	18,55	100,00%
		Total DG CNECT	1592,397463	1529,371111	96,04 %

^{*} Commitment appropriations authorised include, in addition to the budget voted by the legislative authority, appropriations carried over from the previous exercise, budget amendments as well as miscellaneous commitment appropriations for the period (e.g. internal

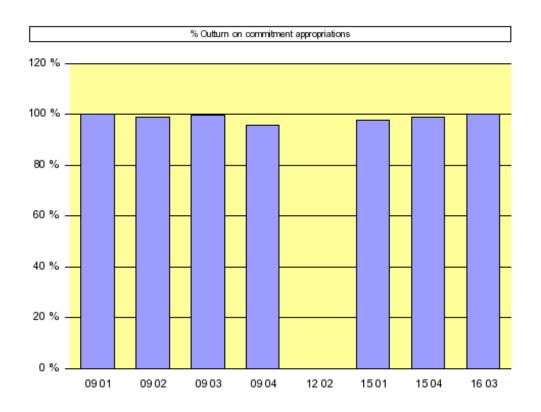


		TABLE 2: OUTTURN ON PAYMENT APPROPRIATION	NS IN 2015 (ir	n Mio €)	
		Chapter	Payment appropriations authorised *	Payments made	%
			1	2	3=2/1
		Title 09 Communications networks, content a	nd technology		
09	09 01	Administrative expenditure of the 'Communications networks, content and technology' policy area	79,88242777	70,41263066	88,15 %
	09 02	Regulatory framework for the Digital Agenda	18,3602646	17,86665286	97,31 %
	09 03	Connecting Europe Facility (CEF) - Telecommunication networks	18,52051804	17,68033385	95,46 %
	09 04	Horizon 2020	1698,924955	1571,889242	92,52 %
Tota	l Title 09		1815,688165	1677,848859	92,41%
		Title 12 Internal market and service	es		
12	12 02	A single market policy and free movement of services	0,26985277	0,26985277	100,00 %
Tota	l Title 12		0,26985277	0,26985277	100,00%
		Title 15 Education and culture			
15	15 01	Administrative expenditure of the 'Education and culture' policy area	10,64648014	9,53920995	89,60 %
	15 04	Creative Europe	1,73052239	1,67912627	97,03 %
Tota	I Title 15		12,37700253	11,21833622	90,64%
		Title 16 Communication			
16	16 03	Communication actions	26,883061	26,883061	100,00 %
Tota	I Title 16		26,883061	26,883061	100,00%
		Total DG CNECT	1855,218082	1716,220109	92,51 %

^{*} Payment appropriations authorised include, in addition to the budget voted by the legislative authority, appropriations carried over from the previous exercise, budget amendments as well as miscellaneous payment appropriations for the period (e.g. internal and external assigned revenue).

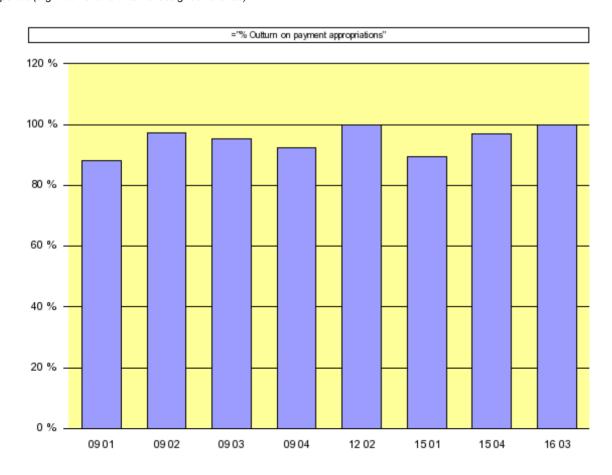


	TABLE 3: BREAKDOWN OF COMMITMENTS TO BE SETTLED AT 31/12/2015 (in Mio €)											
			2	2015 Commitments to be settled				Total of commitments to be settled at end	Total of commitments to be settled at end			
		Chapter	Commitments 2015	Payments 2015	RAL 2015	% to be settled	financial years previous to 2015	of financial year 2015(incl corrections)	of financial year 2014(incl. corrections)			
			1	2	3=1-2	4=1-2/1	5	6=3+5	7			
		Title	09 : Communic	cations network	s, content and	technology						
09	09 01	Administrative expenditure of the 'Communications networks, content and technology' policy area	69,64613838	60,84	8,80197556	12,64 %	0,00	8,80	10,17			
	09 02	Regulatory framework for the Digital Agenda	19,17597027	14,55	4,62409128	24,11 %	3,52	8,14	7,10			
	09 03	Connecting Europe Facility (CEF) - Telecommunication networks	47,54550232	0,39	47,15168593	99,17 %	53,77	100,92	71,91			
	09 04	Horizon 2020	1359,731698	410,65	949,079637	69,80 %	1.791,81	2.740,89	2982,92			
Tota	al Title 09		1496,099309	486,44	1009,65739	67,49%	1849,09442	2858,75181	3072,087968			
			Title 12	: Internal marke	t and services							
12	12 02	A single market policy and free movement of services	0	0,00	0	#DIV/0	0,40	0,40	0,67			
Tota	al Title 12		0	0,00	0	#DIV/0	0,40109752	0,40109752	0,67095029			
			Title	15 : Education	and culture							
15	15 01	Administrative expenditure of the 'Education and culture' policy area	10,0514806	9,17	0,88173073	8,77 %	0,00	0,88	0,37			
	15 04	Creative Europe	4,6592188	0,63	4,02691727	86,43 %	1,25	5,27	2,30			
Tota	al Title 15		14,7106994	9,80	4,908648	33,37%	1,24642626	6,15507426	2,67124919			
			Ti	itle 16 : Commu	nication							
16	16 03	Communication actions	18,55	0,09	18,46	99,51 %	6,32	24,78	34,63			
Tota	al Title 16		18,55	0,09	18,46	99,51%	6,32247953	24,78247953	34,62637921			
		Total DG CNECT	1529,360008	496,33	1033,026038	67,55 %	1857,064424	2890,090461	3110,056546			

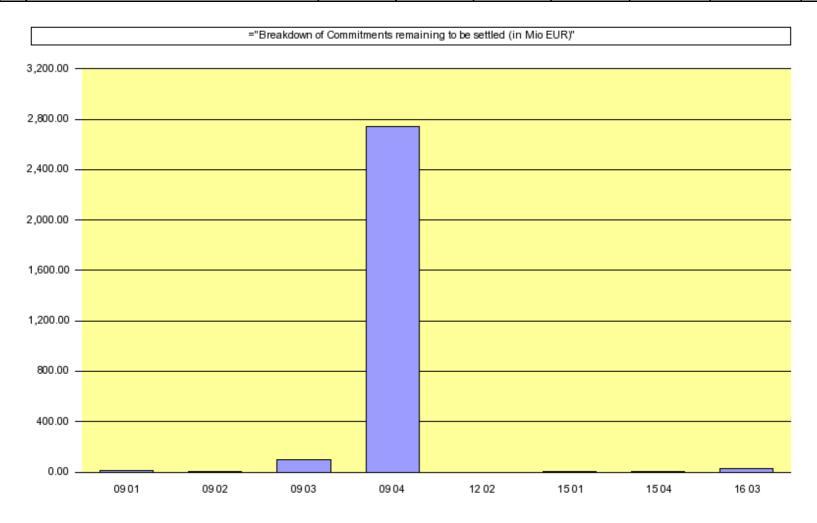


TABLE 4: BALANCE SHEET

BALANCE SHEET	2015	2014
A.I. NON CURRENT ASSETS	194.667.137,10	211.754.759,91
A.I.1. Intangible Assets	5.360.322,99	6.253.710,15
A.I.3. Invstmnts Accntd For Using Equity Meth	-	-
A.I.4. Non-Current Financial Assets	17.260.350,00	17.487.584,00
A.I.5. LT Receivables	- 0,31	1.110.447,69
A.I.6. Non-Current Pre-Financing	172.046.464,42	186.903.018,07
A.I.7. OLD LT Pre-Financing		-
A.II. CURRENT ASSETS	528.913.610,81	412.199.297,45
A.II.2. Current Pre-Financing	483.068.627,26	364.791.304,04
A.II.3. Current Financial Assets	116.908,46	117.293,46
A.II.4. Exchange Receivables	35.071.576,15	37.542.631,04
A.II.5. Non-Exchange Receivables	8.866.300,94	8.185.157,91
A.II.7. Cash and Cash Equivalents	1.790.198,00	1.562.911,00
ASSETS	723.580.747,91	623.954.057,36
P.I. NET ASSETS/LIABILITIES	- 151.852,00	- 26.071,00
P.I.1. Reserves	- 151.852,00	- 26.071,00
P.III. CURRENT LIABILITIES	- 221.231.706,29	- 180.432.302,50
P.III.3. Short-term financial liabilities		-
P.III.4. Accounts Payable	- 75.795.971,76	- 69.133.871,81
P.III.5. Accrued charges and deferred income	- 145.435.734,53	- 111.298.430,69
LIABILITIES	- 221.383.558,29	- 180.458.373,50
NET ASSETS (ASSETS less LIABILITIES)	502.197.189,62	443.495.683,86
P.I.2. Accumulated Surplus / Deficit	3.147.779.174,91	1.421.182.567,32
Non-allocated central (surplus)/deficit*	- 3.649.976.364,53	- 1.864.678.251,18
TOTAL	0,00	0,00

It should be noted that the balance sheet and statement of financial performance presented in Annex 3 to this Annual Activity Report, represent only the assets, liabilities, expenses and revenues that are under the control of this Directorate General. Significant amounts such as own resource revenues and cash held in Commission bank accounts are not included in this Directorate General's accounts since they are managed centrally by DG Budget, on whose balance sheet and statement of financial performance they appear. Furthermore, since the accumulated result of the Commission is not split amongst the various Directorates General, it can be seen that the balance sheet presented here is not in equilibrium.

Additionally, the figures included in tables 4 and 5 are provisional since they are, at this date, still

TABLE 5: STATEMENT OF FINANCIAL PERFORMANCE

STATEMENT OF FINANCIAL PERFORMANCE	2015	2014
II.1 REVENUES	- 12.761.039,53	- 18.124.813,51
II.1.1. NON-EXCHANGE REVENUES	- 13.790.911,13	- 16.349.571,70
II.1.1.4. FINES	- 580.000,00	- 3.000.000,00
II.1.1.5. RECOVERY OF EXPENSES	- 12.759.117,04	- 12.831.574,97
II.1.1.6. OTHER NON-EXCHANGE REVENUES	- 451.794,09	- 517.996,73
II.1.2. EXCHANGE REVENUES	1.029.871,60	- 1.775.241,81
II.1.2.1. FINANCIAL INCOME	- 316.236,51	- 218.437,56
II.1.2.2. OTHER EXCHANGE REVENUE	1.346.108,11	- 1.556.804,25
II.2. EXPENSES	1.572.303.952,49	1.744.721.421,10
II.2. EXPENSES	1.572.303.952,49	1.744.721.421,10
II.2.10.OTHER EXPENSES	21.025.180,92	16.461.293,66
II.2.2. EXP IMPLEM BY COMMISS&EX.AGENC. (DM)	1.372.171.863,61	1.639.067.309,18
II.2.3. EXP IMPL BY OTH EU AGENC&BODIES (IM)	13.118.684,26	13.129.660,97
II.2.5. EXP IMPLEM BY OTHER ENTITIES (IM)	21.304.050,58	1.024.222,84
II.2.6. STAFF AND PENSION COSTS		- 105.005,93
II.2.8. FINANCE COSTS	41.847,92	439.690,38
II.2.9. SHARE NET DEFICIT JOINT VENT & ASSOC	144.642.325,20	74.704.250,00
STATEMENT OF FINANCIAL PERFORMANCE	1.559.542.912,96	1.726.596.607,59

Remarks Table 4 and Table 5:

Please note that the Cut-off methodology of DG CONNECT has been updated in 2015.

It should be noted that the balance sheet and statement of financial performance presented in Annex 3 to this Annual Activity Report, represent only the assets, liabilities, expenses and revenues that are under the control of this Directorate General. Significant amounts such as own resource revenues and cash held in Commission bank accounts are not included in this Directorate General's accounts since they are managed centrally by DG Budget, on whose balance sheet and statement of financial performance they appear. Furthermore, since the accumulated result of the Commission is not split amongst the various Directorates General, it can be seen that the balance sheet presented here is not in equilibrium.

Additionally, the figures included in tables 4 and 5 are provisional since they are, at this date, still subject to audit by the Court of Auditors. It is thus possible that amounts included in these tables may have to be adjusted following this audit.

TABLE 6: AVERAGE PAYMENT TIMES FOR 2015 - DG CNECT

Legal Times							
Maximum Payment Time (Days)	Total Number of Payments	Nbr of Payments within Time Limit	Percentage	Average Payment Times (Days)	Nbr of Late Payments	Percentage	Average Payment Times (Days)
20	4	4	100,00 %	17,5			
30	5630	5198	92,33 %	15,78491728	432	7,67 %	47,61111111
45	50	47	94,00 %	28,0212766	3	6,00 %	95
50	5	5	100,00 %	27,6			
60	137	135	98,54 %	28,37777778	2	1,46 %	233,5
90	1243	1209	97,26 %	61,11414392	34	2,74 %	120,6764706
105	3	3	100,00 %	76,33333333			
120	15	15	100,00 %	27,33333333			
245	3	3	100,00 %	151			

Total Number of Payments	7090	6619	93,36 %		471	6,64 %	
Average Payment Time	26,48913963			24,53316211			53,97664544

Target Times							
Target Payment Time (Days)	Total Number of Payments	Nbr of Payments within Target Time	Percentage	Average Payment Times (Days)	Nbr of Late Payments	Percentage	Average Payment Times (Days)
20	438	314	71,69 %	7,847133758	124	28,31 %	28,22580645
30	265	219	82,64 %	16,05022831	46	17,36 %	56,54347826
90	3	3	100,00 %	76,33333333			

Total Number of Payments	706	536	75,92 %		170	24,08 %	
Average Payment Time	17,43484419			11,58208955			35,88823529

Suspens	ions							
Averaç Repor Approv Suspens	t Pay	erage /ment ension ays	Number of Suspended Payments	% of Total Number	Total Number of Payments	Amount of Suspended Payments	% of Total Amount	Total Paid Amount
0		39	2817	39,73 %	7090	716.116.929,20	46,32 %	1.545.909.433,34

Late Interest paid in 2015							
DG	GL Account	Description	Amount (Eur)				
CNECT	65010100	Interest on late payment of charges New FR	171 035,46				
			171 035,46				

	TABLE 7 : SITUATION ON REVENUE AND INCOME IN 2015									
		Reve	nue and income recogr	nized	Reve	Outstanding				
	Chapter	Current year RO	Carried over RO	Total	Current Year RO	Carried over RO Total		balance		
		1	2	3=1+2	4	5	6=4+5	7=3-6		
52	REVENUE FROM INVESTMENTS OR LOANS GRANTED, BANK AND OTHER INTEREST	129.926,13	17.322,93	147.249,06	129.926,13	17.322,93	147.249,06	-		
57	OTHER CONTRIBUTIONS AND REFUNDS IN CONNECTION WITH THE ADMINISTRATIVE OPERATION OF THE INSTITUTION	27.593,18	1.657,50	29.250,68	27.593,18	-	27.593,18	1.657,50		
66	OTHER CONTRIBUTIONS AND REFUNDS	10.676.412,10	37.360.025,29	48.036.437,39	7.620.515,04	8.620.972,82	16.241.487,86	31.794.949,53		
71	FINES	580.000,00	-	580.000,00	-	-	-	580.000,00		
90	MISCELLANEOUS REVENUE	432.699,36	1.907.431,60	2.340.130,96	235.888,77	396.232,25	632.121,02	1.708.009,94		
	Total DG CNECT	11.846.630,77	39.286.437,32	51.133.068,09	8.013.923,12	9.034.528,00	17.048.451,12	34.084.616,97		

TABLE 8 : RECOVERY OF PAYMENTS (Number of Recovery Contexts and corresponding Transaction Amount)

INCOME BUDGET RECOVERY ORDERS ISSUED IN 2015	Error		Irregularity		Total undue payments recovered		Total transactions in recovery context(incl. non-qualified)		% Qualified/Total RC	
Year of Origin (commitment)	Nbr	RO Amount	Nbr	RO Amount	Nbr	RO Amount	Nbr	RO Amount	Nbr	RO Amount
2004			2	7.375,89	2	7.375,89	3	9.854,43	66,67%	74,85%
2005			18	1.631.518,16	18	1.631.518,16	20	1.634.615,16	90,00%	99,81%
2006			13	518.781,26	13	518.781,26	16	536.838,84	81,25%	96,64%
2007			52	2.375.879,97	52	2.375.879,97	74	2.936.556,27	70,27%	80,91%
2008			50	1.227.175,32	50	1.227.175,32	56	1.316.494,98	89,29%	93,22%
2009			29	747.453,03	29	747.453,03	32	760.653,87	90,63%	98,26%
2010			38	609.088,29	38	609.088,29	63	1.852.722,37	60,32%	32,88%
2011			18	953.700,68	18	953.700,68	31	1.515.634,82	58,06%	62,92%
2012			2	21.082,00	2	21.082,00	8	365.777,45	25,00%	5,76%
2013							2	137.991,82		
2014	1	900,00			1	900,00	8	1.314.023,39	12,50%	0,07%
2015	1	1.863,13			1	1.863,13	1	1.863,13	100,00%	100,00%
No Link			5	170.484,62	5	170.484,62	7	827.437,62	71,43%	20,60%
Sub-Total	2	2.763,13	227	8.262.539,22	229	8.265.302,35	321	13.210.464,15	71,34%	62,57%

EXPENSES BUDGET	Error		Error Irregularity		OLAF Notified		Total undue payments recovered		Total transactions in recovery context(incl. non-qualified)		% Qualified/Total RC	
	Nbr	Amount	Nbr	Amount	Nbr	Amount	Nbr	Amount	Nbr	Amount	Nbr	Amount
INCOME LINES IN INVOICES			47	1.597.399,92			47	1.597.399,92	47	1.597.399,92	100,00%	100,00%
NON ELIGIBLE IN COST CLAIMS	75	2.781.293,76	56	4.374.405,98			131	7.155.699,74	702	56.602.977,26	18,66%	12,64%
CREDIT NOTES	28	228.856,65	1	503,63			29	229.360,28	41	429.962,78	70,73%	53,34%
Sub-Total	103	3.010.150,41	104	5.972.309,53			207	8.982.459,94	790	58.630.339,96	26,20%	15,32%
GRAND TOTAL	105	3.012.913,54	331	14.234.848,75			436	17.247.762,29	1111	71.840.804,11	39,24%	13,09%

TABLE 9: AGEING BALANCE OF RECOVERY ORDERS AT 31/12/2015 FOR CNECT

	Number at 01/01/2015	Number at 31/12/2015	Evolution	Open Amount (Eur) at 01/01/2015	Open Amount (Eur) at 31/12/2015	Evolution
1999	2	1	-50,00 %	381.350,00	180.250,00	-52,73 %
2002	2	2	0,00 %	737.418,19	737.418,19	0,00 %
2003	1	1	0,00 %	350.703,53	350.703,53	0,00 %
2004	4	4	0,00 %	459.123,69	459.123,69	0,00 %
2005	2	2	0,00 %	24.677,04	24.677,04	0,00 %
2006	5	5	0,00 %	504.054,93	504.054,93	0,00 %
2007	2	1	-50,00 %	164.000,37	57.116,87	-65,17 %
2008	11	11	0,00 %	1.666.296,61	1.661.042,66	-0,32 %
2009	29	28	-3,45 %	4.214.238,77	4.271.466,09	1,36 %
2010	34	34	0,00 %	3.707.909,09	3.707.909,09	0,00 %
2011	63	63	0,00 %	8.222.812,07	8.222.812,07	0,00 %
2012	46	39	-15,22 %	2.775.378,07	2.160.595,69	-22,15 %
2013	57	36	-36,84 %	4.492.395,46	2.290.543,93	-49,01 %
2014	101	47	-53,47 %	11.586.079,50	5.624.195,54	-51,46 %
2015		63			3.832.707,65	
	359	337	-6,13 %	39.286.437,32	34.084.616,97	-13,24 %

	TABLE 10 : RECOVERY ORDER WAIVERS IN 2015 >= EUR 100.000								
	Waiver Central Key	Linked RO Central Key	RO Accepted Amount (Eur)	LE Account Group	Commission Decision	Comments			
1	3233150105	3241201547	-402.671,24	Private Companies					
2	3233150122	3241403657	-121.329,00	Private Companies					
3	3233150138	3241501079	-461.484,95	Private Companies					

Total DG	-985.485,19
-	

Number of RO waivers

Justifications:

Please enter the text directly (no copy/paste of formatted text which would then disappear when saving the document in pdf), use "ctrl+enter" to go to the next line and "enter" to validate your typing.

TABLE 11: CENSUS OF NEGOTIATED PROCEDURES - DG CNECT - 2015

Procurement > EUR 60,000

Negotiated Procedure Legal base	Number of Procedures	Amount (€)
Art. 134.1(a)	1	3.000.000,00
Total	1,	3.000.000,00

TABLE 12: SUMMARY OF PROCEDURES OF DG CNECT EXCLUDING BUILDING CONTRACTS

Internal Procedures > € 60,000						
Procedure Type	Count	Amount (€)				
Exceptional Negotiated Procedure without publication of a contract notice (Art. 134 RAP)	1	3.000.000,00				
Open Procedure (Art. 122.2 IR)	1	352.750,00				
Open Procedure (Art. 127.2 RAP)	18	17.146.574,25				
TOTAL	20	20.499.324,25				

Additional comments

TABLE 13: BUILDING CONTRACTS

Total number of contracts :	
Total amount :	

Legal base	Contract Number	Contractor Name	Description	Amount (€)

No data to be reported

Total Number of Contracts: Total amount: Total amount: Total amount: Description Amount (€)

No data to be reported

Reference No of Annex 4 MP2015	Title	Reason ¹	Scope ²		of evaluat	V	
				Focus ³	Author ⁴	Type ⁵	
I. Evaluations finalised or cancelled in 2015							
a. evaluations finalised in 2015	(2nd) Interim	L	The Second Interim	R, P	I	E	
	Assessment of the		Evaluation assesses the				
	Future Internet Public-		progress made within the				
	Private Partnership		Future Internet Public				
			Private Partnership (FI-				
			PPP) since 2012. The				
			report covers the				
			evolution from a research				
			programme, FI-PPP, to an				
			open platform and brand,				
			FIWARE, that is aiming to				
			be the basis of an				
			innovation ecosystem. It				
			addresses, in particular,				
			the novel implementation				
			measures being used				
			under Phase 3 and the				
			prospects for				
			sustainability beyond the				
			end of the programme in				
			2016				
b. Evaluations cancelled in 2015							

II. Other studies finalised or cancelled in 2015

a. other studies finalised in 2015	High Performance	CWP	The study assesses	R, P	М	R
	Computing in the EU:		progress against the			
	progress on the		Action Plan in the EC			
	implementation of the		Communication, High			
	European HPC		Performance Computing			
	Strategy - SMART		(HPC): Europe's Place in a			
	2014/0021 - IAV		Global Race (February			
			2012) and provides			
			recommendations			
			regarding the strategy			
			and its implementation.			
b. other studies cancelled in 2015						

Implementation,			
monitoring and			
evaluation of			
measures under			
Directive 61/2014 to			
reduce the cost of			
high-speed broadband			
infrastructure			
deployment and			
facilitate cross sector			
cooperation on ICT			
infrastructure			
deployment - SMART			
2015/0001 cancelled			
and re-launched with			
a new SMART number			
(2015/0066)			

¹ L - legal act, LMFF - legal base of MFF instrument, FR - financial regulation, REFIT, CWP - 'evaluate first', O - other (please specify in Comments)

² specify what programme/regulatory measure/initiative/policy area etc. has been covered

³ P - prospective, R - retrospective, P/R - prospective and retrospective

⁴ E - external, I - internal, M - mixed (internal with external support)

⁵FC – fitness check, E – expenditure programme/measure, R – regulatory measure (not recognised as a FC), C – communication activity, I – internal Commission activity, O – otl

Associate d DGs	Costs (EUR)	Comments	Reference	Cancelled
u DGs				
			http://bookshop.europa.eu/is-	
		the	bin/INTERSHOP.enfinity/WFS/E	
		evaluation	U-Bookshop-Site/en_GB/-	
		was	/EUR/ViewPublication-	
		completed	Start?PublicationKey=KK01153	
		before the	24	
		Better		
		Regulation		
		package		
		was		
		adopted		



AAR 2015 Year End Sub-delegations given BY DG CNECT

Chapter	Article	Fund Mgt Center	Date of signature	Period	Heading	Amount	Date DG's answer	Verified par R2	Comments
09.04	09.040201	CNECT/DIGIT	29/4/2013	illimited	Leadership in information and communications technology	appropriation authorised	29/1/2016	1/2/2016	F.4.+MM Ares(2016)491736
Chapter	Article	Fund Mgt Center	Date of signature	Period	Heading	Amount	Date DG's answer	Verified par R2	Comments
09.01	09.010503	CNECT/EMPL	24/11/2015	illimited	Other management expenditure for Research and Innovation programmes — Horizon 2020	appropriation authorised	5/2/2016	8/2/2016	R3 Ares(2016)640599
Chapter	Article	Fund Mgt Center	Date of signature	Period	Heading	Amount	Date DG's answer	Verified par R2	Comments
09.04	09.040201	CNECT/ESTAT	12/12/2013	illimited	Leadership in information and communications technology	appropriation authorised	26/1/2016		DirF (LS+U01+MM)
09.04	09.045301	CNECT/ESTAT	12/12/2013	illimited	Completion of Competitiveness and Innovation Framework Programme — Information and Communication Technologies Policy Support Programme (ICT PSP) (2007 to 2013)	appropriation authorised		26/1/2016	Ares(2016)407952
Charatan	Autiol -	From al Billion	Deta of	Davis	lucadin a	Ama.urt	Dete	Vanifi a d	
Chapter	Article	Fund Mgt Center	Date of signature	Period	Heading	Amount	Date DG's answer	Verified par R2	Comments
09.04	09.040201	CNECT/GROW	23/3/2015	illimited	Leadership in information and communications technology	appropriation authorised	8/1/2016	11/1/2016	DirR4 (KE) Ares(2016)100614
Chapter	Article	Fund Mgt	Date of	Period	Heading	Amount	Date	Verified	0
•		Center	signature				DG's answer	par R2	Comments
09.04	09.040201	CNECT/JUST	6/8/2015	illimited	Leadership in information and communications technology	100.000	29/2/2016	29/2/2016	F.1. + MM Ares(2016)1016432
Chapter	Article	Fund Mgt	Date of	Period	Heading	Amount	Date	Verified	
Onapter	Aiticle	Center	signature	li eriou	lieauling	Amount	DG's answer	par R2	Comments
09.01	09.010503	CNECT/OIB	6/5/2013 confimed on 16/12/14	illimited	Other management expenditure for Research and Innovation programmes — Horizon 2020	appropriation authorised	1/2/2016	27/1/2016	DirR2 (MCL+IC) Ares(2016)522470
Chapter	Article	Fund Mgt Center	Date of signature	Period	Heading	Amount	Date DG's answer	Verified par R2	Comments
09.04	09.045100	CNECT/OP	13/12/2013	illimited	Completion of previous research framework programme — Seventh Framework Programme (2007 to 2013)	appropriation authorised	29/1/2016	1/2/2016	DirF4 (LS)/DirD (DR)/U01 (MM+CV) Ares(2016)489282
09.04	09.045301	CNECT/OP	13/12/2013	illimited	Completion of Competitiveness and Innovation Framework Programme — Information and Communication Technologies Policy Support Programme (ICT PSP) (2007 to 2013)	appropriation authorised	29/1/2016	1/2/2016	DirG5 (GK+MFD) Ares(2016)489398

Chapter	Article	Fund Mgt Center	Date of signature	Period	Heading	Amount	Date DG's answer	Verified par R2	Comments
09.01	09.010503	CNECT/RTD	14/4/2015	HIIIMITAA	Other management expenditure for Research and Innovation programmes — Horizon 2020	appropriation authorised			F3 (MM+MM) + D3 (DR+CV) Ares(2016)761751
09.04	09.040302	CNECT/RTD	14/4/2015	IIIIImitea	Fostering inclusive, innovative and reflective European societies	appropriation authorised		15/2/2016	
09.04	09.045100	CNECT/RTD	14/4/2015	illimited	Completion of previous research framework programme — Seventh Framework Programme (2007 to 2013)	appropriation authorised	12/2/2016		
09.04	09.040201	CNECT/RTD	14/4/2015	: : :	Leadership in information and communications technology	appropriation authorised			

Chapter	Article	Fund Mgt	Date of	Period	Heading	Amount	Date	Verified	Comments
		Center	signature				DG's answer	par R2	Comments
09.03	09.030300	CNECT/SANTE	7/7/2015	illimited		appropriation authorised	5/2/2016	8/2/2016	A.4. + H1 (GC,CL) Ares(2016)638046

AAR 2015 Year-end Sub-delegations given TO DG CNECT

Chapter	Article	Fund Mgt Center	Date of signature	Period	Heading	Amount	Date DG's answer	Verified par R2	DIR CNECT responsable	
16.01	16.010402	COMM/CNECT	27/3/2015	COM=>31/12/15 PMT=>liquidation	Support expenditure for communication actions	125.000	9/2/2016	26/1/2016	G6 Ares(2016)699732	
Chapter	Article	Fund Mgt Center	Date of signature	Period	Heading	Amount	Date DG's answer	Verified par R2	DIR CNECT responsable	
26.01	26.030101	DIGIT/CNECT	2/12/2015	31/12/2015	Interoperability solutions for European public administrations, (ISA 2)	appropriation authorised	28/1/2016 16/2/2016	1/2/2016 9/2/2016	H3+H6 Ares(2016)468194 R3 Ares(2016)809692	
Chapter	Article	Fund Mgt Center	Date of signature	Period	Heading	Amount	Date DG's answer	Verified par R2	DIR CNECT responsable	
01.02	01.020100	ECFIN/CNECT	30/11/2015	illimited	Coordination and surveillance of, and communication on, the economic and monetary union, including the euro	400.000 CA 550.000 PA	9/2/2016	1/2/2016	G6 Ares(2016)699708	
Chapter	Article	Fund Mgt Center	Date of signature	Period	Heading	Amount	Date DG's answer	Verified par R2	DIR CNECT responsable	
04.01	04.010401	EMPL/CNECT	10/3/2015	illimited	Support expenditure for European Social Fund and non operational technical assistance	250.000	9/2/2016	1/2/2016	G6 Ares(2016)694557	
Chapter	Article	Fund Mgt Center	Date of signature	Period	Heading	Amount	Date DG's answer	Verified par R2	DIR CNECT responsable	
32.04	32.040301	ENER/CNECT	3/6/2014	illimited	Social challenge: Making the transition to a reliable, sustainable and competitive energy system	appropriation authorised	11/2/2016	2/2/2016	H6+H5 Ares(2016)744319	
Chapter	Article	Fund Mgt Center	Date of signature	Period	Heading	Amount	Date DG's answer	Verified par R2	DIR CNECT responsable	
19.06	19.060100	FPI/CNECT	22/12/2014	illimited	Information outreach on the Union's external relations	appropriation authorised	9/2/2016	27/1/2016	G6 Ares(2016)699723	
Chapter	Article	Fund Mgt Center	Date of signature	Period	Heading	Amount	Date DG's answer	Verified par R2	DIR CNECT responsable	
12.02	12.020100	GROW/CNECT	29/1/2015	illimited	Implementation and development of the single market for financial services	200.000	25/1/2016	11/1/2016	F4 Ares(2016)382493	
Chapter	Article	Fund Mgt Center	Date of signature	Period	Heading	Amount	Date DG's answer	Verified par R2	Comments	
13.03	13.036501	REGIO/CNECT	23/12/2014	illimited	European Regional Devel- opment Fund (ERDF) — Operational technical assistance	appropriation authorised	11/2/2016	5/2/2016	G6	
13.04	13.046101	REGIO/CNECT	23/12/2014	illimited	Cohesion Fund — Oper- ational technical assistance	appropriation authorised	11/2/2016 5/2/2016		G6 Ares(2016)734048	

Chapter	Article	J	Date of signature	Period	Heading		Date DG's answer	Verified par R2	Comments
08.02	08.020202	RTD/CNECT	27/2/2015	HIIIMHEA		appropriation authorised	29/2/2016	18/2/2016	F2 (VP, SP) Ares(2016)1017200
08.02	08.020304	RTD/CNECT	27/2/2015	illimited	Achieving a European transport system that is resource-efficient, environmentally friendly, safe and seamless	appropriation authorised	10/2/2016	20/1/2016	H5 Ares(2016)721170